# **Exploring Patients' Cognition of Living with Psoriasis**

Enas Mohamed Ibrahim<sup>1</sup>, Salwa Abbas Ali Hassan<sup>2</sup>, & Nashwa Saber Atia<sup>3</sup>

- Demonstrator of community Health Nursing, Faculty of Nursing, Zagazig University,
- (2) Professor of Community Health Nursing, Faculty of Nursing, Zagazig University, (3) Lecturer of Community Health Nursing, Faculty of Nursing, Zagazig University

### **Abstract**

Background: Psoriasis is a chronic inflammatory skin condition that has a significant impact on the patient's daily life. Understanding the illness cognition of psoriasis patients is critical for better disease management and improved quality of life. Aim of the study: Explore illness cognition of psoriasis patients. Subjects and method: Research design: The study was conducted using a descriptive research design. Setting: The study was carried out at Zagazig University Hospitals' dermatological outpatient clinic. Sample: A purposive sample of 120 psoriasis patients. Tool of data collection: An interview questionnaire was utilized to collect data about the following parts; (1) Socio-demographic data, (2) Disease characteristics, and (3) Illness Cognition Questionnaire (ICQ). The results revealed that 76.7% of psoriasis patients had low illness cognition. Also, 62.5% of the patients had high feeling of helplessness of living with psoriasis. Meanwhile, 54.2% of them had low acceptance and perceived benefits of living with psoriasis. Patients' illness cognition had significant relation with onset and duration of the disease. Patients' age, occupation, family income, commitment with treatment, and number of treatment were statistically significant negative predictors of their illness cognition. Conversely, gender, residence, educational level, and disease duration were positive ones. Conclusion: The majority of the studied patients had low illness cognition reflecting that living with psoriasis can be unacceptable and generate feeling of helplessness for the patients. Recommendations: Tailored interventions can be designed and provided to those patients with low Illness cognition for better management and adaptation with psoriasis.

Key words: Psoriasis, Dermatology, and Illness cognition.

### Introduction

**Psoriasis** is а chronic autoimmune and non-communicable inflammatory disease affecting skin, hair and joints (1). It is a form of hyperkeratosis which is characterized by excessive production of keratin. Normally, cells at the basement membrane of the epidermis take about 28 days to reach the outermost layer where they are shed. In a person with psoriasis, the rate of cell division is speeded up so that cells are shed every 4 to 5 days (2, 3). It affects both men and women of all racial groups worldwide, and can start to manifest at any age, with peak of 50 to 69 years

The exact cause of psoriasis has not yet been determined, but a variety of elements such as genetic predisposition, family history, and

environmental factors, are involved <sup>(5)</sup>. Additionally, defects in the immune system, regulation of inflammation and certain medication, are thought to play major roles in etiology of psoriasis. <sup>(6)</sup>.

Psoriasis symptoms appear in the form of dry or red areas of the skin, typically covered in silvery-white scales, and occasionally with raised edges. It also include rashes on the scalp, genitalia, or in the skin folds, itching and skin pain; joint pain, stiffness; edema, and nail or pitted. abnormalities such as discoloured. brittle nails or diagnosis of Typically, psoriasis depend on symptoms and previous family history. In rare cases, a skin sample may be taken to identify the type of psoriasis and to exclude other medical diseases (8).

Although there are many different types of treatments available to reduce the symptoms and appearance of the disease, psoriasis remains an incurable condition. These therapies depend upon the general health and age of the patient, comorbidities, type and severity of psoriasis <sup>(9)</sup>.

Patients may experience severe physical discomfort and some disability depending on location and severity of outbreaks (4). negative impact of psoriasis on people's lives can be immense (10) Beyond physical effects of scaling, itching, and pain, the patients can also have feelings of embarrassment or humiliation due to their illness, which impacts their social life by avoiding social situations and activities (11) Besides that, perceived stigmatization, discrimination and social isolation are psychologically overwhelming psoriasis patients and their families (12). Additionally, psoriasis has detrimental effect on patients' ability to work, relationships with family, relatives and friends, and partners (10). Patients' quality of life can also be impaired by the burden of dealing with many treatments, care of the skin, and treatment satisfaction (13).

Patients' cognitions about their illness play a crucial role in mediating the relationship between health and quality of life of patients with chronic diseases. It also help to explain the occurrence of individual differences in adjustment to chronic individuals' disease (14). Patients' illness cognition play an important role in determining their responses to chronic diseases. Through illness cognition, patients perceive the state of illness into their physical and psychological health condition (15). Illness cognitions can be described as a patient's perception, interpretation, and understanding of the disease and its treatment (16).

Nurses have a unique role in patient education, and planning nursing interventions aimed minimizing the effects of psoriasis and enhancing patients' quality of life appropriate management. through They also have to encourage patients to adhere to their prescribed course of treatment and suggest lifestyle modifications that could improve their quality of life (17). Furthermore, nurses could benefit from closer working and collaboration to provide the essential support mutual through nursing consultations, follow-ups, integrated health actions and proposed interventions. Such strategy would enable the nurse to participate in identifying potential problems and making care-related decisions (18).

# Significance of the study

Over 100 million people worldwide suffer from psoriasis, with reported prevalence ranges between 0.09% and 11.43% in different countries. So, psoriasis has become a serious global health problem associated with significant а humanistic and economic burdens. research review indicates upward increase in the worldwide <sup>(10)</sup>. This prevalence of psoriasis prevalence is between 1.5 and 5% in most developed countries (19). Egypt, it is estimated that psoriasis affects around 3% of the Egyptian population (20).

Illness cognition is an essential link between the patient's wellbeing and the disease as people's cognitive beliefs about their illnesses are important determinants and predictors of different outcomes. The higher acceptance and perception of the benefits felt by the patient to the disease have a positive impact on coping and adjustment. On the other hand, negative illness perceptions have been associated with poor functioning and well-being (21).

Therefore, studying the determinants of illness cognition and

perceptions may help to identify psoriasis patients who are at greater risk of poor coping with the burdens of (22) their illness Subsequently, interventions effective can designed in the light of the patients' cognition of the disease in order to improve their adaptation and management of psoriasis throughout

# Aim of the study:

The present study aim was to explore illness cognition of psoriasis patients.

### **Research Question:**

- **1.** What is illness cognition of psoriasis patients?
- **2.** What are the predictors of illness cognition of psoriasis patients?

# Subjects and methods: Research design:

A descriptive research design was utilized for conducting this study.

# Study setting:

The study was conducted in dermatology outpatient clinic at Zagazig University Hospitals.

## Study subjects:

A purposive sample of 120 psoriatic patients were eligible according to the following criteria;

#### Inclusion criteria

- Patients' age ≥ 18 years .
- Patients who have confirmed diagnosis with psoriasis for at least 6 months

### **Exclusion criteria**

- Patients with other skin conditions or serious illnesses that could affect their quality of life.
- Female patients who are pregnant or lactating.

### Sample size calculation:

The sample size was computed to find the mean ISDL score for psoriasis with a standard deviation of 6.37 and an absolute precision of 1.25 at 95% level of confidence. The needed sample size is determined by using the UCSH computer software programme

to be 100 patients. This was increased to 120 patients to compensate for an expected non-response rate of about 20%.

### Tool of data collection:

Using a three-part interview questionnaire, data were gathered;

# <u>Part 1:</u> Socio-demographic data: This contains questions to collect data about:

- Personal data as age, gender, place of residence, level of educational, and working status.
- Socio-economic data such as family income, home utilities and the crowding index.

<u>Part 2:</u> <u>Disease characteristics</u> which include questions about extent and severity of psoriasis plaques, duration of the disease, age at onset of psoriasis, medical history, previous and current treatment regimens, and patients' commitment with treatment.

# <u>Part 3:</u> Illness Cognition Questionnaire (ICQ) adapted by the researcher from *Evers et al* (23)

ICQ was translated by the researcher to assess an individual's cognition of his or her illness. This is a self-report instrument which measures generic illness beliefs about various chronic conditions. The scale consists of 18 statements and the responses are on a 3-point scale: slightly, to large extent, and completely. The tool items are categorized under three subscales as follow;

- Acceptance subscale: It includes 6 items reflecting positive adaptation to chronic illness with emphasis on decreasing its negative aspects. Example of items is "I have learned to live with my illness" (Items 2, 3, 10, 13, 14 and 17).
- Helplessness subscale: It entails six items assessing the negative consequences of the disease on the daily life of patients. Example of helplessness items is "My illness limits"

- me in everything that is important to me". (Items 1, 5, 7, 9, 12 and 15).
- Perceived benefits: It includes 6 items presenting the positive meaning of illness, e.g. "My illness has taught me to enjoy the moment more". (Items 4, 6, 8, 11, 16 and 18).

Scoring system: The responses are scored 1 for "Slightly", 2 for "To large extent", and 3 for "Completely". Item scores are summed for each subscale with higher score indicating higher levels of the illness cognition. e.g higher scores on acceptance scale represent greater acceptance of the disease and higher score on helplessness reflects poor adaption to the disease. The patients were considered to have a low illness cognition if the total score obtained < 60% and high illness cognition if the total score obtained was up to or above 60%.

# Content validity& Reliability:

The study tool was revised by three experts in community health nursing, community medicine and dermatology medicine in Zagazig University who conducted face and content validity of all items of the study tool. There were no recommended modifications. The reliability of the tool was tested through measuring its internal consistency by calculating Cronbach alpha coefficient. Internal consistency of the tool was proved to be satisfactory (r= 0.674).

## Pilot study:

A pilot study was carried out on 12 psoriatic patients, representing about 10 % of the total studied sample. It test the clarity, feasibility, applicability and the required time for the study tool. The patients, enrolled in the pilot, were included in the main study sample as there were no modifications done on the data collection tool.

### **Fieldwork**

The researcher visited the study setting and met with the director and nurses at the dermatology clinic, after obtaining the official approval. The initial visit was to explain the study purpose, and to seek cooperation in data collection. The researcher went to the clinic three times to be familiar with the workflow and working hours. The researcher then began to plan a data collection schedule based on the psoriasis frequency with which patients visited the dermatological clinic, which was on Saturday, Sunday, Monday and Wednesday.

The following visits were for actual data collection. The patients were met by the researcher, who explained the study aim, procedures, and rights to them. Patients, who fulfilled the eligibility criteria agreed to participate, were enrolled in the study sample. Each patient was interviewed privately, and the took about questionnaire 20-30 minutes to be completed. The actual fieldwork took place from September to February 2021. 2020 researcher went to the clinic two or three times a week.

# Administrative and ethical considerations:

Official permissions obtained from the director general of the outpatients clinics at Zagazig University Hospitals based on letters from Faculty on Nursing explaining the aim and procedures of the study. The director general referred researcher to the director of the dermatology outpatient clinic with approval letter. The researcher then met the director to explain the study aim and the nature of data collection tool. The researcher gave the director a copy of the questionnaire and the formal letters.

In July 2020, the Zagazig University Faculty of Nursing's Postgraduate Committee and the Research Ethics Committee (REC) approved the study proposal. Patients'

informed consent was gained after full explanation of the study aim and procedures. Voluntary and anonymous participation of the patients was assured. Patients also have the rights to withdraw or refuse to participate at any stage of data collection. They were also assured that any obtained information would be confidential and used for research purposes only.

# Statistical analysis:

The SPSS 22.0 statistical software package was used for data entry and statistical analysis. For qualitative, variables. quantitative means. standard deviations and medians were presented using descriptive statistics. The reliability of the developed tool was evaluated through their internal consistency by calculating Cronbach alpha coefficient. Using a chi-square test (X2),qualitative categorical variables were compared. order to compare quantitative continuous data. non-parametric Mann-Whitney or Kruskal-Wallis tests were used. Instead, the fisher exact test was performed when anticipated values in one or more of the cells in a 2x2 tables were fewer than 5. The interrelationships between ranked and quantitative variables were assessed using the Spearman rank correlation. Multiple linear regression analysis was utilized to find the independent predictors of ICQ, saSPIs and DLQI scores after testing for normality, and homoscedasticity, and analysis of variance for the full regression models. A p-value <0.05 was used to determine statistical significance.

# Results:

**Table 1** shows that the mean age of the studied patients had mean age of  $40.29 \pm 16.67$  years and 59.2% of them were males. Also, 65.0% of the patients were from rural areas and 73.3% were married. Concerning the educational level, 39.2% of the patients had university education.

Clearly, 58 % of the patients were working. The crowding index for 98.3% of the patients was less than two persons per room, and 60.8% of them had sufficient and saving family income.

According to table 2, 59.2% of the patients had psoriasis for less than or equal to 10 years, with mean disease duration of 8.34±7.35 Meanwhile, 46.6% of the patients were diagnosed with psoriasis at 11 to 29 years. Also, 98.3% of the patients were not admitted to hospital due to psoriasis and 43.3% of them didn't visit dermatologists during the previous six months. As it is obvious, 40.0% of the patients are often committed with the dermatologist's treatment recommendations, typically 3-4 days each week.

According to **figure 1**, 51.7%, 40.8% and 7.5% of the patients had mild, moderate and severe psoriasis, respectively.

Figure 2 demonstrates that the knees, lower legs and ankles were the highest affected areas with widespread psoriasis (28.3%). On the other hand, the least affected area was the face, neck and ears (4.2%).

Table 3 reveals a 6-point scale of average plaque severity. As it is obvious, only 0.8% of the patients reported clear or just slight redness of stained plaques. Meanwhile, the skin plagues on 39.2% of the patients were very thick, scaly, inflamed and red.

**Table 4** shows that 62.5% of the patients had high feeling of helplessness of living with psoriasis. Meanwhile, 54.2% of them had low acceptance and perceived benefits of living with psoriasis.

**Figure 3** illustrates that 76.7% of the patients in the study sample had low illness cognition.

According to **table 5**, no significant relations were found between patients' ICQ and their socio-demographic characteristics.

**Table 6** indicates statistically significant relations between patient's ICQ and duration of disease (p=.003), their age at onset of psoriasis (p=.04), and psoriasis severity (p=.000).

Table 7 indicates that the multivariate analysis identified that occupation. patients' age, family income, commitment with treatment, and number of treatment were statistically significant negative predictors of their illness cognition. Conversely, gender, residence, educational level. and disease duration were positive ones. The 99% explains of illness cognition score as shown by the value of r-square.

### Discussion:

The current study results revealed that the majority of patients reported mild to moderate psoriasis. Similar to this, Soliman (24) found that mild, moderate, and severe psoriasis were self-reported in 57.5%, 24.4%, and 18.1% of the Arabic psoriasis patients, respectively. Consistently, the study of *Henry et al* (25), which carried out in 15 countries including one Arabic country, found that 59.1% and 30.6% of the patients reported moderate psoriasis, mild and respectively. However, study of Dimitrov and Szepietowski (26) in the United Arab Emirates, showed that 85.1% of the patients had mild psoriasis and the previous Egyptian study of Sharaf and Ibrahim (17) showed that psoriasis was moderate to severe in 77% of the patients. This discrepancy might be due difference between the patient's and the physician's perspectives of the disease and different severity assessment tools.

Concerning the extent and intensity of psoriasis lesions, the current study found that the knees, lower legs and ankles were the most severely affected areas, followed by the area of arms and armpits. On the other hand, the face, neck and ears were the least affected body parts. This result reflects the fact that more psoriasis lesions were discovered on the extremities and that the visibility of these lesions depends on the patients' efforts to conceal them with clothing. Therefore, patients with psoriasis lesions had lower quality of life and employment status than those non-visible lesions Consistently, the Egyptian study of El-Komy et al (28), found that the lower limbs (75.8%) and upper limbs (70%) were the most commonly affected parts with psoriasis while the neck (17%) and soles (16.9%) were the least affected.

this Contrary to finding, (24) found that psoriasis Soliman patients reported that the feet, toes, and toenails was the least affected parts however, the scalp and hairline the highest affected area. Additionally, the results of present study showed that only a minority of patients had clear or non-inflamed psoriasis plaques, whereas almost two-fifths of patients reported very red, inflamed, scaly, or thick plaques which is similar to the findings of Soliman (29).

According to the present study findings, low illness cognition was reported by the majority of the studied psoriasis patients. This finding might be attributed to the chronic nature. frequent relapses unpredicted prognosis of psoriasis. In addition, lack of awareness regarding psoriasis among patients and general public, which could be a result of lack relevant medical and health education resources, with the absence psoriasis specialized centers. Similar results were found by the studies of *Jankowiak et al* (30) in Poland and Noormohammadpour et al (31) in Iran. On contrary, *Thorneloe* <sup>(32)</sup> in England demonstrated that 61% of the patients believed that they understood their psoriasis well. Likewise, the Iranian study of *Nasimi et al* <sup>(33)</sup> found that patients had a relatively good perception of their illness and a correct awareness about chronicity and the recurring nature of psoriasis. This discrepancy could be attributed to differences in cultures affecting the patients' cognition of their own altered body image as well as the reactions of the society regarding the disease.

Concerning domains of illness cognition, the current study results revealed that more than half of the patients had low acceptance and perceived benefits of living with psoriasis. These findings might be attributed to the fact that psoriasis is painful, disfiguring, and disabling disease with presence of lesions on visible body parts, recurrent episodes and lifelong persistence. Similarly, a cross-sectional survey conducted among psoriasis patients from 12 Arabic countries including Egypt, found that 25.4% and 35.9 % of patients reporting a low and moderate acceptance of psoriasis Conversely, the studies of Kowalewska et al (34) and Budzińska et al (35) in Poland revealed that most psoriasis patients showed high and levels moderate of psoriasis acceptance. This variance could be due to the extent of psoriasis and how it affects the patients' daily life and relationships.

According to the current study, three fifths of the patients had high feeling of helplessness of living with psoriasis. This might be due to that psoriasis exerted extreme physical and psychosocial burden on the patient, which may influence their ability to make significant life-changing decisions and shape their lives in ways that might have been different in the absence of psoriasis. On same line with the forgoing study results, *Beugen et al* (36) found that psoriasis patients

are prone to feel helpless about their illness and also experience a greater impact of psoriasis and magnify negative reactions of others.

Moreover. patients with psoriasis are more likely to feel frustrated and disappointed due to the fact that the disease is persistent, incurable and requires ongoing treatment (37). Because of their skin condition, the patients believe that people will avoid them or feel uneasy near them. This could result in social withdrawal, precipitation of anxiety and depression, or even suicidal ideation (38). As a result, psoriasis patients use a variety of strategies to prevent exposing their body, such as avoiding activities that require them to reveal their bodies in public settings as the gym and swimming pool (39).

Regarding the socio-economic and disease-related factors affecting patients' illness cognition, the present study multivariate analysis identified that female gender, rural residence, level. educational and disease duration were associated with a higher illness cognition score. While patients' age, occupation, family income, number of treatment and in commitment with treatment were associated with lower score. These findings are of considerable importance in patients' coping and adaptation to their disease. In this respect, Wahl et al (22) emphasized that knowing the determinants of psoriasis patients' illness perceptions may help to identify those with greater risk of poor coping with the burdens of illness, so that tailored interventions can be provided to those with low self-management risk profiles.

The possible explanation of that female patients had high illness cognition might be, despite the fact that women are more likely to be concerned about their appearance, in our communities women tend to cover most of their body with clothes concealing their psoriatic lesions and

this can be a protective factor from lesions visibility-related burden. On this way, Wahl et al (22) study showed that women patients had less severe perceived consequences of psoriasis as they were more knowledgeable about psoriasis. Controversy, study of Kowalewska et al (34) concluded that the level of psoriasis acceptance men among amona significantly higher than women. Besides that, Soliman (29) and the Egyptian study of *Aladi et al* (40) showed that psoriasis acceptance did not differ in relation to gender.

Educational level seemed to be a positive predictor of high illness cognition. This might be explained by that patients' education could upsurge their knowledge and understanding of the disease in all its different aspects and how to manage it, and thus leading to more acceptance and effective adaptation. correspondence with this, the German study of Bubak et al (41) found that all educated psoriasis patients had a much higher level of knowledge, selfexpertise about their condition and general health. Additionally, according to Soliman (29), psoriasis patients with lower levels of education were less willing to accept their condition, which have contributed of overestimation their disease severity. However, this finding comes in disagreement with the study of Soliman who indicated acceptance of psoriasis did not differ in relation to level of education of the patients.

Furthermore, the current study demonstrated that elderly patients had low illness cognition. This result is unexpected since with advancing age, there are better understanding and acceptance of the disease with more effective habituation process. This finding might be due to the burden of aging process itself magnifying impact of psoriasis on the life. In divergence with this, *Sakson-Obada* (42) in Poland, found that older patients had higher

levels of acceptance of psoriasis. Howevere, *Aladi et al* <sup>(40)</sup> revealed that psoriasis acceptance scores showed no significant differences with the patients' age.

According to this study, low family income was a predictor of low illness cognition. In agreement with foregoing study findings, Sakson-Obada et al (42) reported that patients in a good financial situation accepted psoriasis more, as compared to individuals with lower economic status. This could be due to that socioeconomic status of the patients fulfills important role in acceptance as it determined the process of coping with the disease and affected the ability to seek medical and cosmetic skincare. Nonetheless, Aladi et al (40) conveyed that psoriasis acceptance scores showed significant differences with socioeconomic status of the patients.

The present study revealed that patients with longer disease duration for more than 20 years had high illness cognition. This might be due to that patients are more adapted to their disease over time as gradual adaptation occurring along with the progression of the disease. This is consistent with, Wahl et al (22) who demonstrated that patients who had psoriasis for a longer time worried less about psoriasis and strongly held positive beliefs about the chronicity of psoriasis and a better personal understanding of the disease. In addition, the current study revealed that age at onset is significantly associated with illness cognition which is in contrast with the study of Kowalewska et al  $^{(34)}$  who illustrated that the level of illness acceptance did not differ considerably depending on time elapsed since diagnosis of psoriasis.

According to the present study results, illness cognition had statistically significant relation with psoriasis severity. This might be due

to that patients with greater disease severity receive more attention and better care which, in turn, resulted in more acceptances and coping with disease. In disagreement with this, *Aladi et al* <sup>(40)</sup> demonstrated that there was negative moderate correlation between psoriasis severity and the patients' acceptance of the disease.

### Conclusion:

The study results bring about the conclusion that the majority of the studied patients had low illness cognition reflecting that living with psoriasis can be unacceptable and generates feeling of helplessness for the patients. Also, the predictors of illness cognition of psoriasis patients were identified.

### **Recommendations:**

Based on the current study findings, these recommendations are suggested:

 Health education to all newly diagnosed cases about the

- disease and the importance of treatment adherence.
- Continuous follow up to all psoriasis patients for updating their knowledge.
- Tailored interventions can be designed and provided to those patients with low Illness cognition for better management and adaptation with psoriasis.
- Further research is needed for better understanding of the effect of various factors on psoriasis patient's life.
- For generalization of the findings, the study should be replicated in other settings on a wider scale.

Table (1): Demographic characteristics of patients in the study sample (n=120)

Demographic characteristics	Frequency	Percent			
Age:					
18-34	46	38.3			
35-64	60	50.0			
65-84	14	11.7			
Mean±SD	40.29 ± 16.67				
Rang	(18 –	84)			
Gender:	<del>-</del> <del>-</del>				
Male	71	59.2			
Female	49	40.8			
Marital status:		-			
Single	26	21.7			
Married	88	73.3			
Divorced	1	0.8			
Widow	5	4.2			
Residence:					
Rural	78	65.0			
Urban	42	35.0			
Level of education					
Illiterate	20	16.6			
Read & write	6	5			
Basic	2	1.7			
Intermediate	45	37.5			
University	47	39.2			
Work status:					
Working	58	48.3			
Not Working	62	51.7			
Crowding index:					
<2	118	98.3			
2+	2	1.7			
Family income:					
Just sufficient	32	26.7			
Saving	73	60.8			
Insufficient	15	12.5			

**Table (2):** Psoriasis characteristics as reported by patients in the study sample (n=120)

Item	Frequency	Percent	
Duration of disease (years):			
≤10	71	59.2	
11-20	37	30.8	
>20	12	10.0	
Mean ± SD	8.34 ±7.35		
Range	1-4	0 y.	
Age at onset of psoriasis (years):			
≤ 10	6	5.0	
11-29	56	46.6	
30-50	41	34.2	
>50	17	14.2	
Mean ± SD	31.89±1	15.53	
Range	4-74 y	ears	
Hospitalization due to psoriasis:			
No time	118	98.3	
Two times	1	0.8	
10 times	1	8.0	
Visit adherence during the last six months:			
No time	52	43.3	
One time	21	17.5	
2 times	35	29.2	
3-4 times	12	10.0	
Mean ± SD	1.07±1	-	
Range	0-4		
Commitment with dermatologist's treatment recommendations:			
Always (7 days\ week)			
Usually (5-6 days\ week)	13	10.8	
Often (3-4 days\ week)	29	24.2	
Irregularly (1-2 days\ week)	48	40.0	
Once a week or less	29	24.2	
	1	8.0	

Figure (1): Psoriasis severity among the patients in the study sample (n=120)

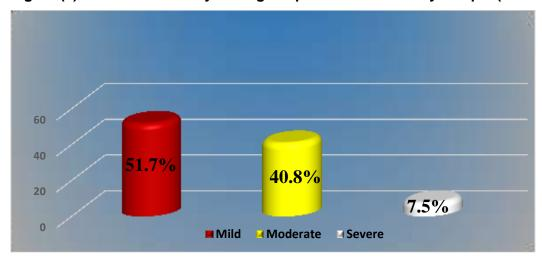
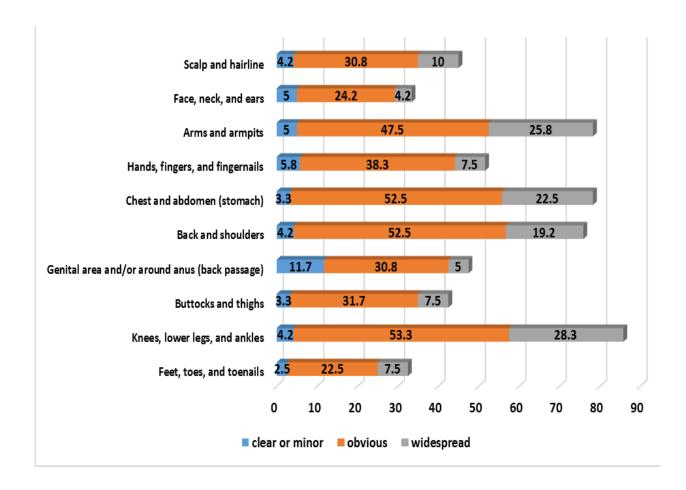


Figure (2): Extent of psoriasis in 10 unequal areas of the body among patients in the study sample (n=120)



**Table (3):** Severity of psoriasis plaques among the patients in the study sample (n=120)

Items	No.	%
Intensely inflamed skin with \ without pus	4	3.3
Very thick, scaly, inflamed and red skin	47	39.2
Moderately severe with obvious thickening, scaling, or redness		25.0
Definite thickening, scaling, or redness		18.3
Mild redness or scaling with no more than slight thickening		13.3
Clear or just slight redness of staining		0.8

Table (4): Illness cognition among the patients in the study sample (n=120)

ICQ domains	No.	%
Helplessness High level Low level	75 45	62.5 37.5
Acceptance		
High level	55	45.8
Low level	65	54.2
Perceived benefits		
High level	55	45.8
Low level	65	54.2

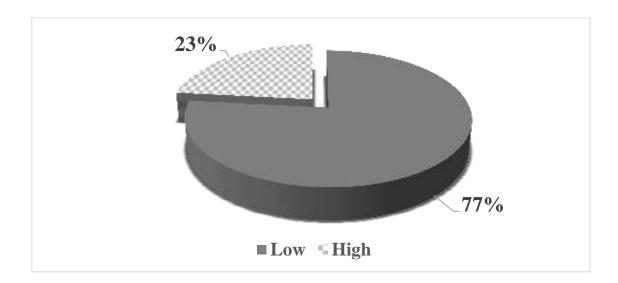


Figure (3): Total illness cognition among the patients in the study sample (n=120)

Table (5): Relations between patients' total ICQ scores and their demographic characteristics

	ICQ					
Demographic characteristics		High level (n=28)		Low level (n=92)		p-value
	No.	%	No.	%		
Age:						
18-34	10	35.7	36	39.1		
35-64	18	64.3	42	45.7	5.817	.055
≥65	0	0.0	14	15.2		
Gender:						
Male	16	57.1	55	59.8	Fisher	.829
Female	12	42.9	37	40.2		
Marital status:						_
Single	7	25.0	19	20.7		
Married	21	75.0	67	72.8	2.027	.567
Divorced	0	0.0	1	1.1		
Widow	0	0.0	5	5.4		
Residence:						
Rural	17	60.7	61	66.3	Fisher	.653
Urban Education:	11	39.3	31	33.7		
	0	7.4	40	40.0		
Illiterate	2	7.1	18	19.6	4.057	000
Read and write	1	3.6	5	5.4	4.057	.398
Basic	1	3.6	1	1.1		
Intermediate	10	35.7	35	38.0		
University	14	50.0	33	35.9		
Work:						
Working	13	46.4	45	48.9	Fisher	.833
Not Working	15	53.6	47	51.1		
Crowding index:						
<2	28	100.0	90	97.8		
2+	0	0.0	2	2.2	Fisher	1.0
Income:						
Just sufficient	18	64.3	53	57.6		
Saving	4	14.3	8	8.7	1.880	.391
Insufficient	6	21.4	31	33.7		

(\*) Statistically significant at p<0.05

Table (6): Relation between patients' ICQ scores and their disease characteristics

	ICQ					
Disease characteristics	High level (n=28)		Low level (n=92)		X <sup>2</sup> test	p-value
	No.	%	No.	%	-	
Duration of disease (years):						
≤10	10	35.7	61	66.3	44.00	
11-20	16	57.1	21	22.8	11.89 2	.003*
>20	2	7.2	10	10.9	2	
Age at onset of the disease						
(years):						
≤10	2	7.1	4	4.3		
11-29	12	42.9	44	47.8		
30-50	14	50.0	27	29.3	8.303	.040*
>50	0	0.0	17	18.5		
Hospitalization due to						
Psoriasis:						
No time	27	96.4	91	98.9		
Two times	0	0.0	1	1.1	3.604	.165
10 times	1	3.6	0	0.0		
Visit adherence during last						
six months:						
No time	10	35.7	42	45.7		
One time	2	7.1	19	20.7		404
2 times	12	42.9	23	25.0	7.236	.124
3-4 times	4	14.3	8	8.7		
Number of treatment:				- 4 0		400
≤ 4	11	39.3	50	54.3	Fisher	.198
>4	17	60.7	42	45.7		
Commitment with treatment						
Always	4	14.3	9	9.8		
Usually	5	17.9	24	26.1		
Often	10	35.7	38	41.3	2.437	.656
Irregularly	9	32.1	20	21.7		
Less than once a week	0	0.0	1	1.1		
Psoriasis severity:						
Mild	7	25.0	55	59.8	15.929	.000**
Moderate	15	53.6	34	37.0		
Severe	6	21.4	3	3.3		
(*) Statistically significant at n<0.05						

<sup>(\*)</sup> Statistically significant at p<0.05

Table (7): Best fitting multiple linear regression model for ICQ scores

Items	Unstandardized Coefficients		Standardized	t-test	p-value
	В	Std. Error	Coefficients		<b>P</b> 3 3 3 3 3
(Constant)	-19.117	4.046		-4.725	.009
Age	-4.295	.765	466	-5.616	.005
Gender	1.445	.560	.125	2.580	.061
Residence [Reference: rural]	5.829	.485	.611	12.013	.000
Education level	.597	.153	.205	3.889	.018
Occupation[Reference: worker]	-8.490	.583	849	-14.569	.000
Family income	-2.129	.319	429	-6.674	.003
Disease duration [reference: >20]	4.693	.679	.692	6.907	.002
Commitment with treatment [Reference: no]	-1.129	.264	278	-4.278	.013
Number of treatment	-1.724	.486	172	-3.546	.024

R-square=0.99

Model ANOVA: F=92.295, p<0.001

Variables entered and excluded (not significant): Marital statu

### References

- 1. Kim S. Y., Min C., Oh D. J., & Choi H. G. Increased risk of psoriasis in children and elderly patients with asthma: a longitudinal follow-up study using a national sample cohort. Int. Forum Allergy Rhinol. 2019; 9(11): 1304-1310.
- 2. Psoriasis Association. What is psoriasis? 2020;Retrieved February 12, 2021, from: https://www.psoriasisassociation.org.uk/media/InformationSheets/What\_is\_Psoriasis\_Oct\_19.pdf
- 3. Rajguru J. P., Maya D., Kumar D., Suri P., Bhardwaj S., & Patel N. D. Update on psoriasis: A review, 2020; 9(1), 20-24.
- 4. National Psoriasis Foundation. (2020). Life with Psoriasis. Retrieved (February 11, 2021) from: https://www.psoriasis.org/life-with-psoriasis/
- 5. Dand N., Mucha S., Tsoi L.C. Exomewide association study reveals novel psoriasis susceptibility locus at TNFSF15 and rare protective alleles in genes contributing to type I IFN signalling. Hum Mol Genet. 2017; 26 (21):4301-13
- 6. British Association of dermatologist. Psoriasis: an overview. Patient Information Leaflet. 2018; Retrieved (April 4, 2021) from:

https://www.bad.org.uk/shared/getfile.ashx ?id=178&itemtype=document.

- 7. Psoriasis and Psoriatic Arthritis Alliance. Treatments for Psoriasis: An overview. 2017; Retrieved (April 4, 2020) from:
- https://www.papaa.org/media/2251/treatments\_for\_psoriasis.pdf
- 8. Brandon A., Mufti A., & Sibbald R. G. Diagnosis and Management of Cutaneous Psoriasis: A Review, 2019; 32(2), 58-69.
- 9. Dutta S., Chawla S., & Kumar S. J.: Psoriasis: A Review of Existing Therapies and Recent Advances in Treatment, Rational Pharmacother Res. 2018; 4 (1): 12-23.
- 10.World Health Organization (WHO). Global Report on Psoriasis.2016; Retrieved (March 20, 2020) From: https://apps.who.int/iris/bitstream/handle/1 0665/204417/9789241565189\_eng.pdf.ps oriasis;jsessionid=54912784D28C9F36EC CD45471AC5775B?sequence=1
- 11. Huang Y. H., Chiu T. M., Ho J. C., Chen C. C., Hui R. C., Lai P.J. Patient's perception and importance of clear/almost clear skin in moderate-to-severe plaque psoriasis: Results of clear about psoriasis survey in Taiwan. Dermatol sin Journals, 2019; 37, 12-
- 12. Soliman M. Feeling of stigmatization and satisfaction with life among Arabic psoriatic patients. *Saudi Pharmaceutical Journal*, 2020a; 28(12), 1868-1873.

- 13. Florek A. G., Wang, C. J., & Armstrong, A. W. Treatment preferences and treatment satisfaction among psoriasis patients: a systematic review, 2018; 310(4), 271-319.
- 14. Gurková E., and Soósová M. S. Illness Cognitions and Health-Related Quality of Life of Patients with Inflammatory Bowel Disease, Gastroenterology Nursing; 2018; 41(1):29-37.
- 15. Nordbø E. C. A., Aamodt G., & Ihlebæk C. M. Subjective Health Complaints in Individuals with Psoriasis and Psoriatic Arthritis: Associations with the Severity of the Skin Condition and Illness Perceptions A Cross-Sectional Study, 2017; 24(3), 438-446.
- 16.Sturrock B.A., Xie J, Holloway E., Hegel M., Casten R., Mellor D, Fenwick E., and Rees G. Illness Cognitions and Coping Self-Efficacy in Depression Among Persons With Low Vision, Investigative Ophthalmology & Visual Science, 2016; 57: 3032-3038.
- 17. Sharaf A. Y., & Ibrahim A. F. A.: Quality of life of patients with Psoriasis in Alexandria-Egypt. IOSR Journal of Nursing and Health Science, 2017; 6(1): 17-29.
- 18. Meneguin S, Godoy N A, Pollo C F, Miot H A, and Oliveira C. Quality of life of patients living with psoriasis: a qualitative study. BMC Dermatology, 2020; 20:22.
- 19. Parisi R., Symmons D., Griffiths C. E., & Ashcroft, D. M. The Identification and Management of Psoriasis and Associated Comorbidity (IMPACT) project team. Global epidemiology of psoriasis: a systematic review of incidence and prevalence. *Journal of Investigative Dermatology*, 2013; 133(2), 377-385.
- 20.Ali A. H. (2019).Prevalence of Psoriasis and Vitiligo in Assiut Governorate, Egypt. Retrieved
- 21. Nur'aeni A., & Mirwanti D.: Acceptance, Perceived Benefits, and Helplessness among Coronary Heart Disease Patients Undergoing Treatment in A Different Ward; Padjadjaran Acute Care Nursing Journal, 2020; 1(2), 68-79.
- 22.Wahl A., Robinson H., Langeland E., Larsen M., Krogstad A., & Moum T. Clinical Characteristics Associated with Illness Perception in Psoriasis. *Journal of Acta dermato-venereologica*, 2014; 94(3), 271-275.
- 23.Evers A.W.M., Kraaimaat F.W.,van Lankveld W., Jongen P.J.H., Jacobs J.W.G., & Bijlsma J.W.J.: Beyond unfavorable thinking: the illness cognition

- questionnaire for chronic diseases. J Consult Clin Psychol, 2001; 69: 1026-1036.
- 24. Soliman M. Patient-Reported Disease Severity and Quality of Life among Arabic Psoriatic Patients: A Cross-Sectional Survey. *Clinical, Cosmetic and Investigational Dermatology*, 2020b; 13, 601-609.
- 25.Henry A. L., Kyle S. D., Chisholm A., Griffiths C. E. M., & Bundy C. A Cross-sectional survey of the nature and correlates of sleep disturbance in people with psoriasis. *British Journal of Dermatology*, 2017; 177 (4), 1052-1059.
- 26. Dimitrov D. Ł. M., & Szepietowski J. C. Stigmatization in Arabic psoriatic patients in the United Arab Emirates a cross sectional study. Postepy Dermatologii I Alergologii, 2019; 36(4), 425-430.
- 27. Jung S., Lee S. M., Suh D., Shin H. T., & Suh D. C. The association of socioeconomic and clinical characteristics with health-related quality of life in patients with psoriasis: a cross-sectional study. Health Quality Life Outcomes, 2018; 16(1), 180.
- 28. El-Komy M., Mashaly H., Sayed K.S., Hafez V., El-Mesidy M., Said E. Clinical and epidemiologic features of psoriasis patients in an Egyptian medical center. *Journal of American Academy of Dermatology*, 2020; 1(2), 81-90.
- 29. Soliman M. Acceptance of illness and need for education to support dermatology self-care in psoriasis patients: a cross-sectional study. Advances in Dermatology and Allergology. 2020c; From: https://doi.org/10.5114/ada.2020.95655
- 30. Jankowiak B., Sekmistrz S., Kowalewska B., Niczyporuk W., & Krajewska-Kułak E. Satisfaction with life in a group of psoriasis patients. Postępy Dermatologii i Alergologii. 2013; 30(2): 85-90.
- 31. Noormohammadpour P., Fakour Y., Nazemei M. J., Ehsani A., Gholamali F., Morteza A., Mokhtari L., & Khosrovanmehr N.: Evaluation of some psychological factors in psoriatic patients. Iranian journal of psychiatry. 2015; 10(1): 37- 42.
- 32.Thorneloe R. J. Investigating medication adherence in psoriasis: Exploring the role of illness perceptions, medication beliefs, and emotional distress. Retrieved 18, 2014: (April 2021) from: https://www.research.manchester.ac. uk/portal/files/54558139/FULL\_TEXT.PDF

- 33. Nasimi M., Abedini R., Daneshpazjooh M., Esmaeilpour A., Ghaedi F., Teimourpour A., & Abtahi S.: Illness perception of patients with pemphigus vulgaris. International Journal of Women's Dermatology, 2019; 5(2): 96-99.
- 34.Kowalewska В., Cybulski Jankowiak B., & Krajewska-Kułak E.: Acceptance of Illness, Satisfaction with Life, Sense of Stigmatization, and Quality of Life mong People with Psoriasis: A Cross-Sectional Journal Study. of Dermatology and therapy, 2020; 10(3):413-430.
- 35. Budzińska K., Kożybska M., Zabielska, P., Knyszyńska A., Pierzak-Sominka J, Kamińska M., & Karakiewicz B.: The level of acceptance of the illness among patients with psoriasis. Pomeranian Journal of Life Sciences, 2020; 66(3): 24-30.
- 36.Beugen S., Middendorp H., Ferwerda M., Smit J., Zeeuwen-Franssen M., Kroft E., de Jong E., Donders A., Kerkhof P., & Evers A.: Predictors of perceived stigmatization in patients with psoriasis. British Journal of Dermatol, 2017; 176(3): 687-694.
- 37. Nagarajan P., & Thappa D.M. Clinical Profile of Patients with Psoriasis and their Attitude towards the Illness, 2020; 5(1), 79-85.
- 38. Zięciak T., Rzepa T., Król J., & Żaba R. Feelings of stigmatization and depressive symptoms in psoriasis patients, 2017; 51(6), 1153-1163.
- 39.Khoury L. R., Danielsen P. L., & Skiveren J. Body image altered by psoriasis. A study based on individual interviews and a model for body image. *Journal of Dermatological Treatment*, 2012; 25(1), 2-7.
- 40.Aladi S., El-Gilany A., Ghanem B., & Fayed H. Quality of life of psoriatic patients and their acceptance of the disease. Iranian Journal of Dermatology, 2020; 23(3), 91-97.
- 41.Bubak C., Schaarschmidt M. L., Schöben L., Peitsch W. K., & Schmiedeet A. Analyzing the value of an educational program for psoriasis patients: a prospective controlled pilot study. BMC Public Health. 2019; 19(1535).
- 42.Sakson-Obada O., Pawlaczyk M., Gerke K., & Adamski Z. Acceptance of psoriasis in the context of body image, body experience, and social support. Health Psychology Report, 2017; 5(3): 251-257.